A Day at Bird Paradise

This social script prepares you for your visit to Bird Paradise.





When I arrive, I will see the entrance to Bird Paradise.





I need to show the staff my e-ticket before entering Bird Paradise.





The staff wear uniforms and have a name-tag on their uniforms.

I can ask them for help if I lose my way.





There are also avian keepers at Bird Paradise.

They wear green shirts.



I will see many people on a busy day.






Bird Paradise might be busy and noisy, but there are quiet places to go to.





There is a shuttle that I can take. I must keep off the road.





I will see many birds at Bird Paradise.






Birds in front of me.





Birds above me.





Birds below me.





Sometimes, the birds are not there for me to see.





Most birds in Bird Paradise are free-ranging.
I will observe them from a safe distance.




NO TOUCHING



I will not touch or frighten the birds.
If I get scared, I can move away slowly.





If a bird lands on me, I can move to the railing so that the bird can hop off.



There are presentations in Bird Paradise.

Presenters use a microphone and it may be loud.





If I feel tired, there are places where I can rest.





When it is time to go home, I will go back to the entrance.

Bye-bye, Bird Paradise!

